INTL-FCStone®

EARNINGS CALL 1ST QUARTER 2019

February 7, 2019

NASDAQ: INTL



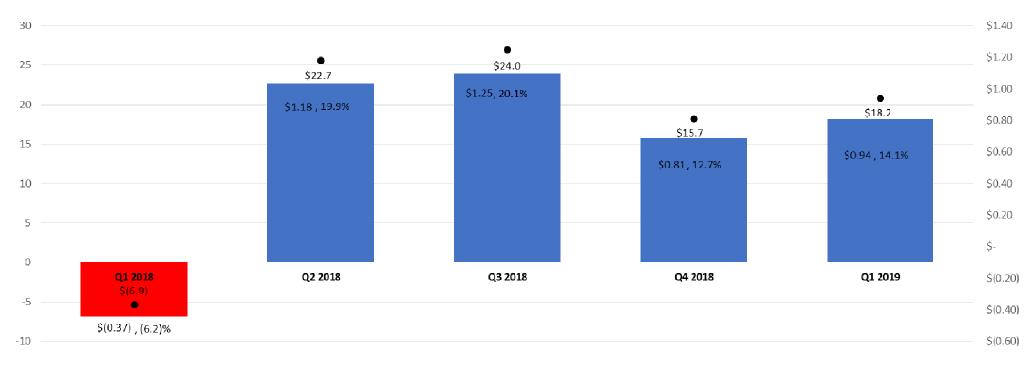
Disclaimer

The following presentation should be taken in conjunction with the most recent financial statements and notes thereto as well as the most recent Form 10-Q or 10-K filed with the SEC. This presentation may contain "forward-looking statements" within the meaning of Section 27A of the Securities Act of 1933 and Section 21E of the Securities Exchange Act of 1934. These forward-looking statements involve known and unknown risks and uncertainties, many of which are beyond the Company's control, including adverse changes in economic, political and market conditions, losses from the Company's market-making and trading activities arising from counter-party failures and changes in market conditions, the possible loss of key personnel, the impact of increasing competition, the impact of changes in government regulation, the possibility of liabilities arising from violations of federal and state securities laws and the impact of changes in technology in the securities, foreign exchange and commodities dealing and trading industries. Although the Company believes that its forward-looking statements are based upon reasonable assumptions regarding its business, future market conditions, there can be no assurances that the Company's actual results will not differ materially from any results expressed or implied by the Company's forward-looking statements. The Company undertakes no obligation to publicly update or revise any forward-looking statements, whether as a result of new information, future events or otherwise. Readers are cautioned that any forward-looking statements are not guarantees of future performance.



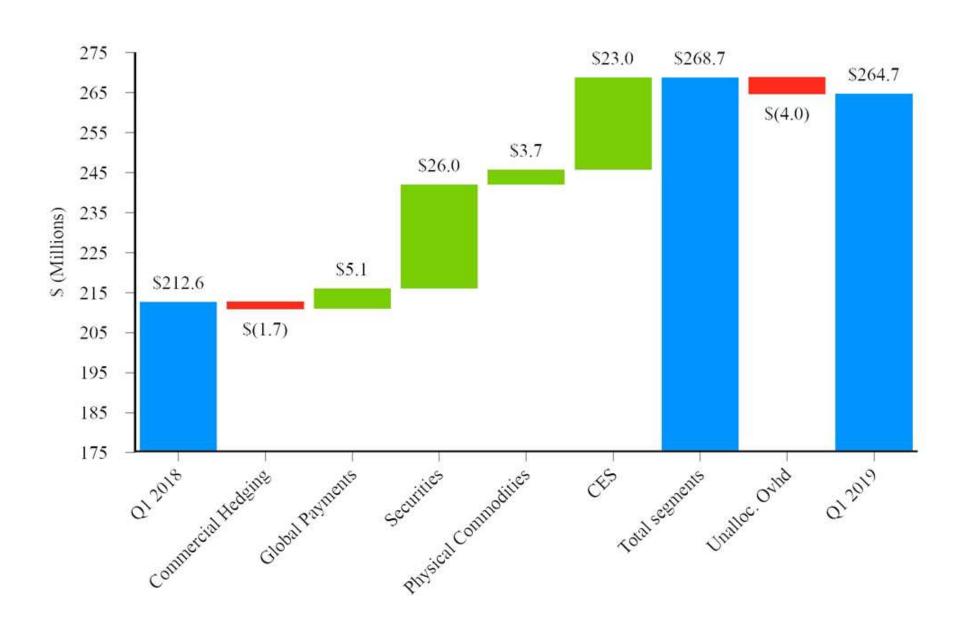
Quarterly Performance Trend

Financial Results



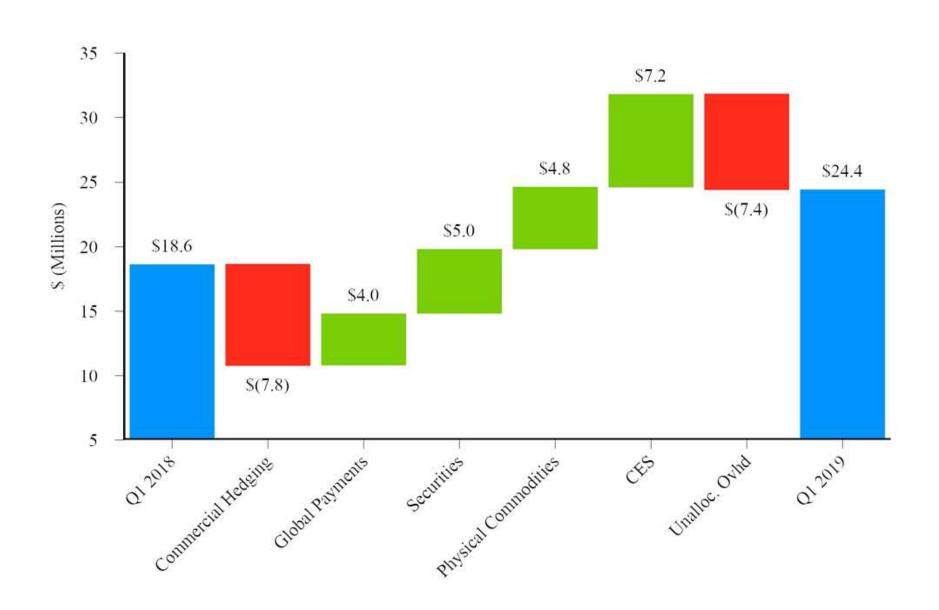


Changes in Operating Revenues by Segment Q1 2019 Compared to Q1 2018





Changes in Segment Income by Segment Q1 2019 Compared to Q1 2018





Interest Rate Sensitivity

Average Customer Equity Balances & Interest Earnings by Quarter



Source: Average customer equity balances of the FCM division of INTL FCStone Financial Inc., includes average Correspondent Clearing (Sterne Agee) customer balances

Interest Rate Sensitivity

Potential Incremental Net Interest & 12b1 Fees Earned (USDmm)(2)						
Annual Rate Increase (bps) ⁽¹⁾	Post-tax Income ⁽³⁾	Incremental Post-tax EPS (3)				
25	4.0	\$0.21				
50	7.9	\$0.42				
75	11.9	\$0.63				
100	15.9	\$0.83				

⁽¹⁾ Assumes upward shift in short term rates.

⁽²⁾ Based off of total investable balances of \$3.3bn as of 12/31/18 (\$2.5bn from FCM and \$0.8bn from Correspondent Clearing funds). Net of Incremental Interest Expense on Variable Rate Debt, average balance of \$357.5mm at 12/31/2018

⁽³⁾ Based on a 26.0% effective federal plus state blended effective income tax rates for the Company's U.S. subsidiaries following the enactment of H.R. 1, the Tax Cuts and Jobs Act.



Quarterly Financial Dashboard

CONSOLIDATED	QUARTERLY					
In millions, except per share and employee data	Q1 2019			Q1 2018		
Operating Revenues	\$	264.7		\$	212.6	
Total Non-Interest Expenses	\$	207.3	_	\$	179.7	
Variable Expenses % of Total Expenses	62.9%				58.4%	
Non-variable Expenses	\$	76.9		\$	74.8	
Total Compensation % of Operating Revenues	33.7%			36.3%		
Net Income	\$	18.2		\$	(6.9)	
Net Income TTM	\$	80.6		\$	(6.8)	
Return on Equity	14.1%			-6.2%		
Total Assets	\$	8,710.5		\$	6,808.9	
INTL Stockholders' Equity	\$	526.0		\$	443.2	
Average Investable Customer Funds	\$	2,332.6		\$	2,125.8	
Rev. per Employee (Annualized)	\$	615,945		\$	532,295	
Average # of Employees	1,719		•	1,598		
Book Value per Share	\$	27.64		\$	23.56	

Variance	TARGET
25 %	
15%	
5%	> 50%
J 3%	
-3%	< 40%
n/m	
n/m	
20%	> 15%
28%	
19%	
10%	
16%	> \$500k p.a
8%	
17 %	



Quarterly Segment Income

